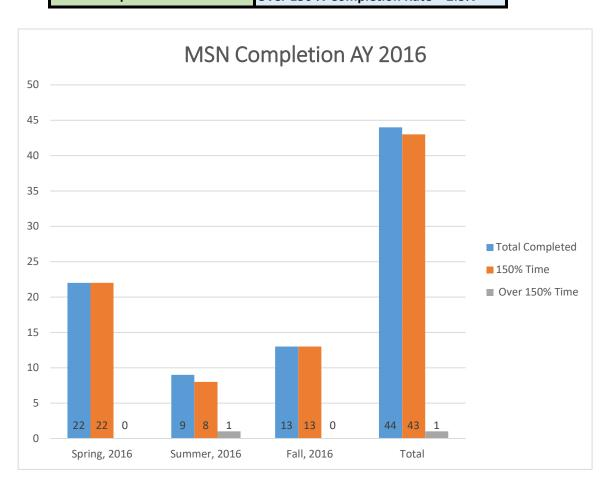


#### MSN Graduate Nursing Program Completion AY 2016 Sum of Student Program Completion Rate

TERM	<b>Total Completed</b>	150% Time	Over 150% Time	Dropped
Spring, 2016	22	22	0	3
Summer, 2016	9	8	1	0
Fall, 2016	13	13	0	1
Total	44	43	1	4

Legend: 150% = 7-10 Semesters; Over 150% = More than 10 Semesters.

150 % Completion Rate: 97.7% Over 150 % Completion Rate = 2.3%



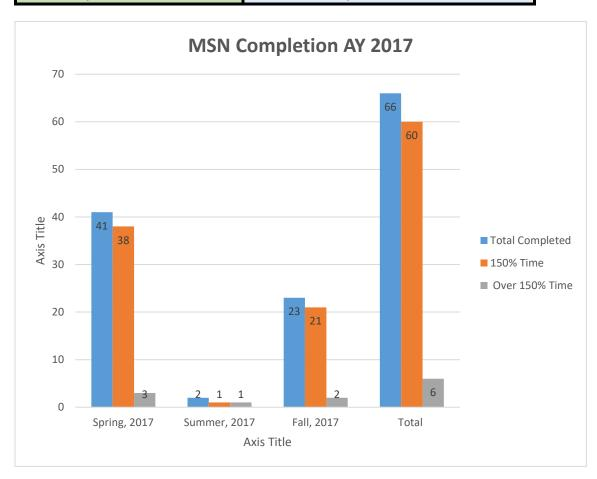


#### MSN Graduate Nursing Program Completion AY 2017 Sum of Student Program Completion Rate

TERM	<b>Total Completed</b>	150% Time	Over 150% Time	Dropped
Spring, 2017	41	38	3	0
Summer, 2017	2	1	1	0
Fall, 2017	23	21	2	1
Total	66	60	6	1

Legend: 150% = 7-10 Semesters; Over 150% = More than 10 Semesters.

150 % Completion Rate: 90.9% Over 150 % Completion Rate = 9.1%



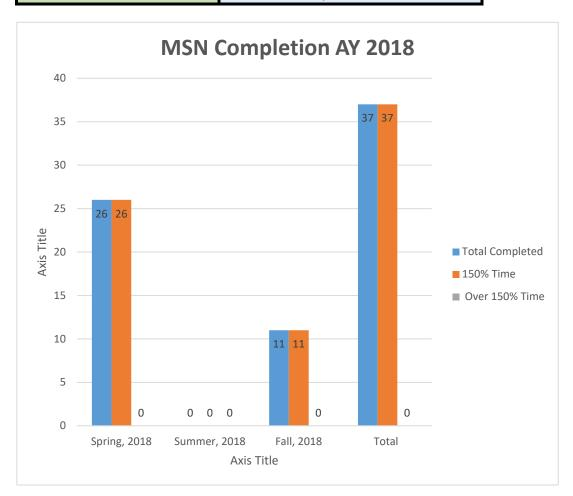


## MSN Graduate Nursing Program Completion AY 2018 Sum of Student Program Completion Rate

TERM	<b>Total Completed</b>	150% Time	Over 150% Time	Dropped
Spring, 2018	26	26	0	5
Summer, 2018	0	0	0	0
Fall, 2018	11	11	0	2
Total	37	37	0	7

Legend: 150% = 7-10 Semesters; Over 150% = More than 10 Semesters.

150 % Completion Rate: 100.0% Over 150 % Completion Rate = 0.0%



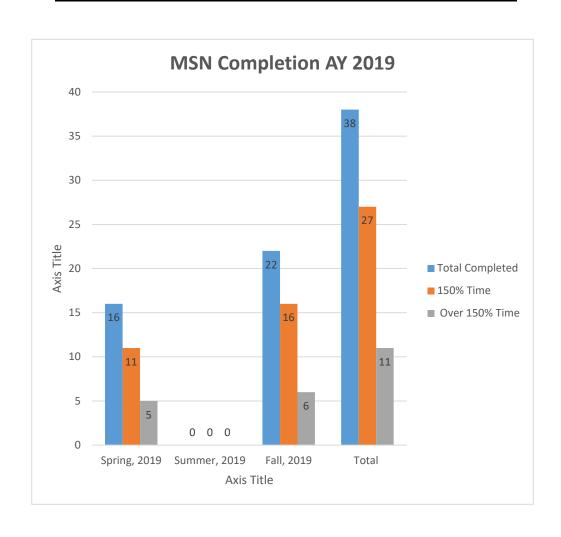


## MSN Graduate Nursing Program Completion AY 2019 Sum of Student Program Completion Rate

TERM	<b>Total Completed</b>	150% Time	Over 150% Time	Dropped
Spring, 2019	16	11	5	2
Summer, 2019	0	0	0	0
Fall, 2019	22	16	6	1
Total	38	27	11	3

Legend: 150% = 7-10 Semesters; Over 150% = More than 10 Semesters.

150 % Completion Rate: 71.05% Over 150 % Completion Rate = 28.945%



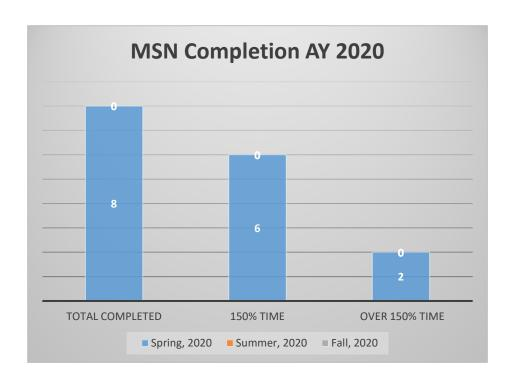


# MSN Graduate Nursing Program Completion AY 2020 Sum of Student Program Completion Rate

TERM	<b>Total Completed</b>	150% Time	Over 150% Time	Dropped
Spring, 2020	8	6	2	0
Summer, 2020	0	0	0	0
Fall, 2020	pending	pending	pending	pending
Total	8	6	2	0

Legend: 150% = 7-10 Semesters; Over 150% = More than 10 Semesters.

150 % Completion Rate: 75.0% Over 150 % Completion Rate = 25.0%





## MSN Graduate Nursing Program Completion FY 2021 Sum of Student Program Completion Rate

TERM	Total Completed	150% Time	Over 150% Time
Spring, 2021	pending	pending	pending
Summer, 2021	pending	pending	pending
Fall, 2021	pending	pending	pending
Total	0	0	0

Legend: 150% = 7-10 Semesters; Over 150% = More than 10 Semesters.

150 % Completion Rate: 00.0%	Over 150 % Completion Rate = 00.0%